The Does and Don'ts of Using Biologicals

Chris Hayes

BioWorks, Inc., 100 Rawson Rd., Ste. 205, Victor, NY 14564 USA

chayes@bioworksinc.com

Keywords: IPM, integrated pest management, IPHM, integrated plant health management, *Trichoderma harzianum*

Summary

Nursery producers can use biologicals in integrated pest management (IPM) or Integrated Plant Health Management (IPHM) programs as stand-alone methods, or to complement chemical products for protecting plants from disease, insects, mites, nematodes, weeds – and other pests. Biologicals

INTRODUCTION

Nursery producers can use biologicals in integrated pest management programs (IPM) as a stand-along method, or to complement chemical products for protecting plants from disease, insects, mites, nematodes, weeds – and other pests.

https://croplife.org/case-study/what-are-biological-and-why-are-they-important/

By definition, a plant pest is any species, strain, or biotype of plant, animal, or pathogenic agent injurious to plants. Examples for plant pest control are derived from microorganisms, plant extracts, beneficial insects and organic matter. This paper describes how to properly use biologicals in IPM systems for green industry crops.

include insects, mites, nematodes, fungi, viruses, bacteria, mycoplasmas, weeds, etc.

Agricultural biologicals are a diverse group of products derived from naturally occurring microorganisms, plant extracts, beneficial insects, and organic matter (Fig. 1). This paper reviews: why, which ones, when and where, how they work, compatibility, storage and shelf life, and tank mixing.

IPPS Vol. 71 - 2021

196

Copyright© Hayes. The use, distribution or reproduction of materials contained in this manuscript is permitted provided the original authors are credited, the citation in the Proceedings of the International Plant Propagators' Society is included and the activity conforms with accepted Academic Free Use policy.

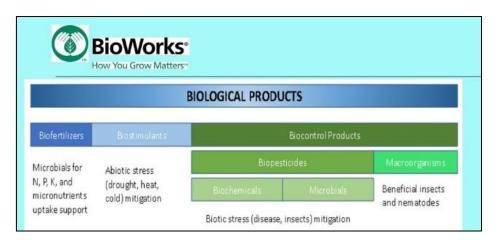


Figure 1. Categories of biological products used in IMP – integrated pest management systems of green industry crops.

Why Use Biologicals?

Biologicals as IPM and IPHM systems offer greater pest resistance than sole reliance on chemicals alone. They offer different modes of action (MOA), opportunities to change rotation of chemicals, greater safety of plants and personnel, faster reentry periods (REI of 0-4 hours) after application, viable use of beneficials (insects, microorganisms) – and it is environmentally friendly. Customers are looking for plant materials that are grown more sustainably. So, there are also enhanced marketing opportunities. Biologicals are not a panacea. They are not effective under all conditions. They will not "cure" an outbreak/ high pressure population of insect pests or pathogens. They are more effective as preventative control and when pest populations are low and controllable. They are best applied early in a propagation or production program (Fig. 2). Always start with clean, uninfested plant material, and use cultural practices to keep a clean propagation and production environment.



Figure 2. Biological control, such as *Trichoderma* for controlling fungal pathogens is applied <u>before</u> pest problems occur. The use of uninfected plant material, and adaption of cultural practices to keep a clean propagation and production environment are equally important.

Appropriate Biological, Environment and Compatibility

It is important to use the appropriate biological for control of a specific pest or pathogen (Fig. 3). The propagation and production environment is an important consideration for effectiveness of the biological. Such variables as temperature extremes, pH, moisture and humidity all come into play. It is important to follow recommended usage and conditions for a specific biological.

How You Grow Matters- Biolo	Registered gical Protection Bacterial
Fungal	Bacteriai
Control Root Pathogens	Control Root Pathogens
Trichoderma spp.	Bacillus & Streptomyces
Control Foliar Pathogens	spp.
Ulocladium spp.	Control Foliar Pathogens
Control Insects Above & Below	Bacillus spp.
Entomophagous Fungi -	Control Foliar Insects
Beauveria, Isaria, Metazhyzium	Chromobacterium spp.

Figure 3. Some examples of fungi and bacteria used as biologicals to control pests and pathogens.

Compatibility is also critical. How does the biological interact with other chemical and cultural practices in the propagation and production systems? What changes are needed to maximize the effectiveness of the biological?

Mechanisms of Biological Control

There are a number of mechanisms for biocontrol of pests. These include:

- Mycoparasitism (growth toward target fungi, lectin-mediated attachment, cell wall degrading enzymes) (Fig. 4).
- Predators and parasitoids BCAS (BioControl Agents) (Fig.5).
- Production of secondary metabolites

- Competition for nutrients or space (Fig. 6).
- Tolerance to stress through enhanced root and plant development
- Induced resistance (Fig. 7).
- Solubilization and sequestration of inorganic nutrients.

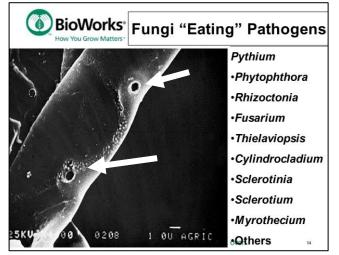


Figure 4. Biological solutions of beneficial fungi "eating" pathogenic fungi (arrows). https://www.ncbi.nlm.nih.gov/pmc/articles/PMC7734056/



Figure 5. *Beauveria bassiana* strain GHA is feeding on a fungus gnat adult. Many strains of *Beauveria bassiana* fungi are found worldwide in the soil. They control insects by growing on them, secreting enzymes that weaken the insect's outer coat, and then getting inside the insect and continuing to grow, eventually killing the infected pest.

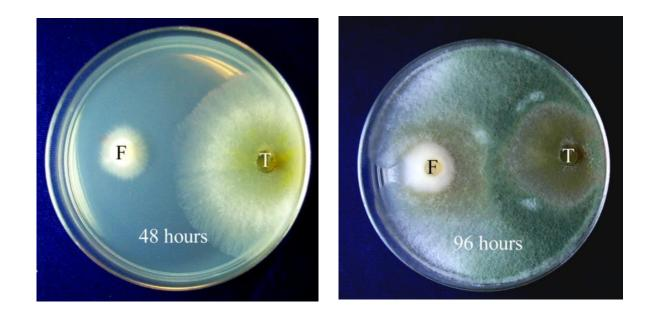


Figure 6. Speed is of the essence. An example of how rapidly the hyphae of *Trichoderma harzianum*, T22 (T) contains the pathogenic *Fusarium* (F) from 48-hours to 96-hours.

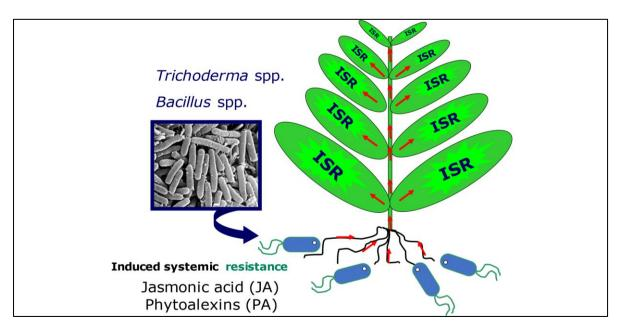


Figure 7. Biologicals such as *Trichoderman spp.* and *Bacillus spp.* can stimulate plants to have induced systemic resistance (ISR) to pests by producing phytochemicals such as jasmonic acid, and phytoalexins.

Do biologicals work?

Biologicals do work and can be preventative from weeks to months in controlling specific pests. The appropriate biological needs to selected to deal with the specific pest. The problem site is most effectively controlled when there is low to moderate pest pressure – not after a high-level outbreak of the insect or disease. It is important that the biological is compatible to your propagation and production system – thrives and grows. Effective coverage includes treating where the pest "hides".

Maintaining the proper conditions enhances the shelf-life longevity of the biological, i.e. avoiding high temperature conditions (Fig. 8).

Insect Control Product BotaniGard [®] 22 WP BotaniGard [®] ES	Frozen (below 32°F)	Refrigerated	Room	
BotaniGard [®] 22 WP		Refrigerated	Deam	
		(below 40°F)	(70-75°F)	Outdoors (above 75°F
BotaniGard [®] ES	Not needed ¹	Not Needed	12 mo ²	Store below 85
	Do not freeze ³	Not Needed	18 mo ²	Store below 85
Molt-X®	Not Needed ¹ (keep at 20°F or above)	Not Needed	15 mo²	Store above 20 below 85°F
Mycotrol [®] O	Do not freeze ³	Not Needed	12 mo ²	Store below 85
NemaShield [®]	Do not freeze	About 4 weeks	Do not store at room temp.	Do not store outdoors
NemaShield [®] HB	Do not freeze	About 4 weeks	Do not store at room temp.	Do not store outdoors
SuffOil-X®	Do not freeze	Not Needed	2 yrs	Store cool
	Frozen	Refrigerated	Room	Outdoors
Disease Control Product	(below 32°F)	Refrigerated (below 40°F)	(70-75°F)	(above 75°F
Product CEASE®	(below 32°F) Not Needed ³	(below 40°F) Not Needed	(70-75°F) 3 yrs	(above 75°F Store cool
Product CEASE® MilStop®	(below 32°F) Not Needed ³ Not Needed ¹	(below 40°F) Not Needed Not Needed	(70-75°F) 3 yrs 2+ yrs	(above 75°F Store cool Store cool
Product CEASE [®] MilStop [®] PlantShield [®] HC ²	(below 32°F) Not Needed ³	(below 40°F) Not Needed	(70-75°F) 3 yrs	(above 75°F Store cool
Product CEASE [®] MilStop [®] PlantShield [®] HC ² RootShield Granules with media	(below 32°F) Not Needed ³ Not Needed ¹ 8 mo 3 mo	(below 40°F) Not Needed Not Needed 6 mo 5 mo	(70-75°F) 3 yrs 2+ yrs 4 mo 5 mo	(above 75°F Store cool Store cool 1 mo or less 2 mo or less
Product CEASE [®] MilStop [®] PlantShield [®] HC ² RootShield Granules with media RootShield [®] Granules ²	(below 32°F) Not Needed ³ Not Needed ¹ 8 mo 3 mo	(below 40°F) Not Needed Not Needed 6 mo	(70-75°F) 3 yrs 2+ yrs 4 mo	(above 75°F Store cool Store cool 1 mo or less
Product CEASE [®] MilStop [®] PlantShield [®] HC ² RootShield [®] Granules ² RootShield [®] Granules ² RootShield [®] Home & Garden ²	(below 32°F) Not Needed ³ Not Needed ¹ 8 mo 3 mo	(below 40°F) Not Needed Not Needed 6 mo 5 mo	(70-75°F) 3 yrs 2+ yrs 4 mo 5 mo	(above 75°F Store cool Store cool 1 mo or less 2 mo or less
Product CEASE® MilStop® PlantShield® HC ² RootShield® Granules with media RootShield® Granules ² RootShield® Home & Garden ² RootShield® PLUS Granules ²	(below 32°F) Not Needed ³ Not Needed ³ 8 mo 3 mo 12 mo 8 mo 14 mo	(below 40°F) Not Needed Not Needed 6 mo 5 mo 9 mo 6 mo 12 mo	(70-75°F) 3 yrs 2+ yrs 4 mo 5 mo 6 mo 4 mo 6 mo 6 mo	(above 75°F Store cool Store cool 1 mo or less 2 mo or less 1 mo or less 2 mo or less 2 mo or less 2 mo or less
Product CEASE® MilStop® PlantShield® HC ² RootShield® Granules with media RootShield® Granules ² RootShield® Home & Garden ² RootShield® PLUS Granules ²	(below 32°F) Not Needed ³ Not Needed ⁴ 8 mo 3 mo 12 mo 8 mo 12 mo 12 mo 12 mo 12 mo 12 mo	(below 40°F) Not Needed Not Needed 6 mo 5 mo 9 mo 6 mo 12 mo 10 mo	(70-75°F) 3 yrs 2+ yrs 4 mo 5 mo 6 mo 4 mo 6 mo 4 mo 4 mo	(above 75°F Store cool Store cool 1 mo or less 2 mo or less 1 mo or less 1 mo or less
Product CEASE® MilStop® PlantShield®HC ² RootShield®Granules with media RootShield®Granules ² RootShield®Home & Garden ² RootShield®PLUS Granules ² RootShield®PLUS WP ²	(below 32°F) Not Needed ³ Not Needed ³ 8 mo 3 mo 12 mo 8 mo 14 mo 12 mo 8 mo	(below 40°F) Not Needed 6 mo 5 mo 9 mo 6 mo 12 mo 10 mo 6 mo	(70-75°F) 3 yrs 2+ yrs 4 mo 5 mo 6 mo 4 mo 6 mo 4 mo 4 mo 4 mo	(above 75°F Store cool Store cool 1 mo or less 2 mo or less 2 mo or less 1 mo or less 1 mo or less 1 mo or less 1 mo or less
Product CEASE® MilStop® PlantShield®HC ² RootShield Granules with media RootShield® Home & Garden ² RootShield® PLUS Granules ² RootShield® PLUS WP ² RootShield® WP ² T-22 HC ²	(below 32°F) Not Needed ³ Not Needed ³ 8 mo 3 mo 12 mo 8 mo 14 mo 12 mo 8 mo 8 mo 8 mo 8 mo	(below 40°F) Not Needed 6 mo 5 mo 9 mo 6 mo 12 mo 10 mo 6 mo 6 mo	(70-75°F) 3 yrs 2+ yrs 4 mo 5 mo 6 mo 4 mo 6 mo 4 mo 4 mo 4 mo 4 mo 4 mo	(above 75°F Store cool Store cool 1 mo or less 2 mo or less 1 mo or less 2 mo or less 1 mo or less 1 mo or less 1 mo or less 1 mo or less
Product CEASE® MilStop® PlantShield® HC ² RootShield Granules with media RootShield® Granules ² RootShield® Home & Garden ² RootShield® PLUS WP ² RootShield® PLUS WP ² T-22 HC ² RootShield & G	(below 32°F) Not Needed ³ Not Needed ³ 8 mo 3 mo 12 mo 8 mo 14 mo 12 mo 8 mo	(below 40°F) Not Needed 6 mo 5 mo 9 mo 6 mo 12 mo 10 mo 6 mo	(70-75°F) 3 yrs 2+ yrs 4 mo 5 mo 6 mo 4 mo 6 mo 4 mo 4 mo 4 mo	(above 75°F Store cool Store cool 1 mo or less 2 mo or less 2 mo or less 1 mo or less 1 mo or less 1 mo or less 1 mo or less
Product CEASE® MilStop® PlantShield FHC ² RootShield Granules with media RootShield® Home & Garden ² RootShield® PLUS Granules ² RootShield® PLUS WP ² T-22 HC ² RootShield AG RootShield AG RootShield Seed Treatment	(below 32°F) Not Needed ³ Not Needed ³ 8 mo 3 mo 12 mo 8 mo 14 mo 12 mo 8 mo 8 mo 8 mo 8 mo	(below 40°F) Not Needed 6 mo 5 mo 9 mo 6 mo 12 mo 10 mo 6 mo 6 mo	(70-75°F) 3 yrs 2+ yrs 4 mo 5 mo 6 mo 4 mo 6 mo 4 mo 4 mo 4 mo 4 mo 4 mo	(above 75°F Store cool Store cool 1 mo or less 2 mo or less 1 mo or less 2 mo or less 1 mo or less 1 mo or less 1 mo or less 1 mo or less
Product CEASE® MilStop® PlantShield®HC ² RootShield®Granules with media RootShield®Granules ² RootShield®Home & Garden ² RootShield®PLUS Granules ² RootShield®PLUS WP ² T-22 HC ² RootShield & MP ² RootShield & MP ²	(below 32°F) Not Needed ³ Not Needed ³ 8 mo 3 mo 12 mo 8 mo 14 mo 12 mo 8 mo 8 mo 8 mo 8 mo 8 mo	(below 40°F) Not Needed 6 mo 5 mo 9 mo 6 mo 12 mo 10 mo 6 mo 6 mo 6 mo 6 mo	(70-75°F) 3 yrs 2+ yrs 4 mo 5 mo 6 mo 4 mo 6 mo 4 mo 4 mo 4 mo 4 mo 4 mo 4 mo 4 mo	(above 75°F Store cool Store cool 1 mo or less 2 mo or less 1 mo or less 2 mo or less 1 mo or less

Figure 8. Product shelf-life and storage of biological products.

IPM using non-living biologicals and cultural controls

There is also usage of non-living biological controls and cultural control agents. There must be good coverage for these products to be effective.

Examples of non-living biologicals and cultural control agents include:

- Salts
- Bicarbonates Dehydrates & alters pH (Fig. 9)
- Oils & Soaps (Fig. 10)
- IGRs (Insect Growth Regulators Residual Activity), i.e., Azadirachtin
- Pyrethrums insecticidal compounds present in pyrethrum flowers.

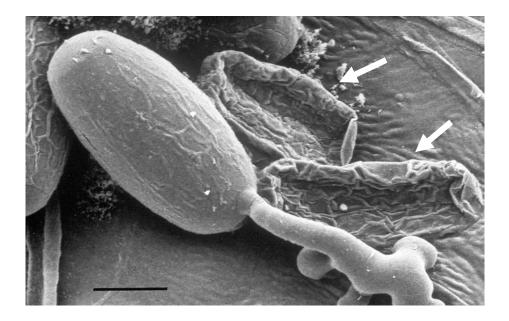


Figure 9. Bicarbonate treated (arrows) and untreated powdery mildew spores. The treated spores are desiccated and dead.

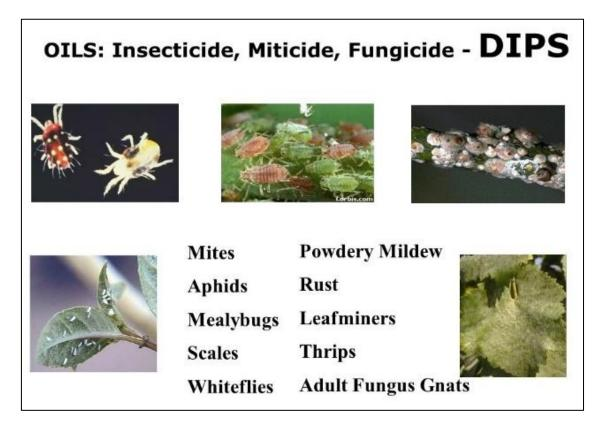


Figure 10. Various oils, petroleum and plant based, can be used as effective, safe alternatives to synthetic insecticides, miticides and fungicides. <u>https://agrilifeextension.tamu.edu/library/farming/using-oils-as-pesticides/</u>

Things to consider in tank mixing with biologicals and chemical products

Important issues to consider in tank mixing is the compatibility of the biological with other chemicals, and the need to adjust chemical mixtures. The compatibility between one biological and another biological is also important. And everything is about timing. This includes applying the biological at the appropriate time in the propagation and production schedule to control the pest. It also means the right season, i.e., horticultural oils are often best when the host crop is dormant. Also, releasing the biological during the appropriate time of the day and environmental conditions - so they can establish themselves and be effective control agents. As an example, parasitic nematodes released early enough during a controllable level of a pest population can be effective controls (Fig. 11).



Figure 11. Insect-parasitic nematodes (white curved structures) consuming an insect pest. Nematodes work in controlling pests such as with: *S. feltiae* - fungus gnat larvae, thrips pupae, flies; *S. carpocapsae* – armyworms, sod webworms, cut worms; *S. scapterisci* – mole crickets; and *H. bacteriophora* – white grubs, black vine weevils, borers.

CONCLUSION

Biologicals for plant pest control can be highly effective in IPM and IPHM systems when appropriately applied. Biology does work!